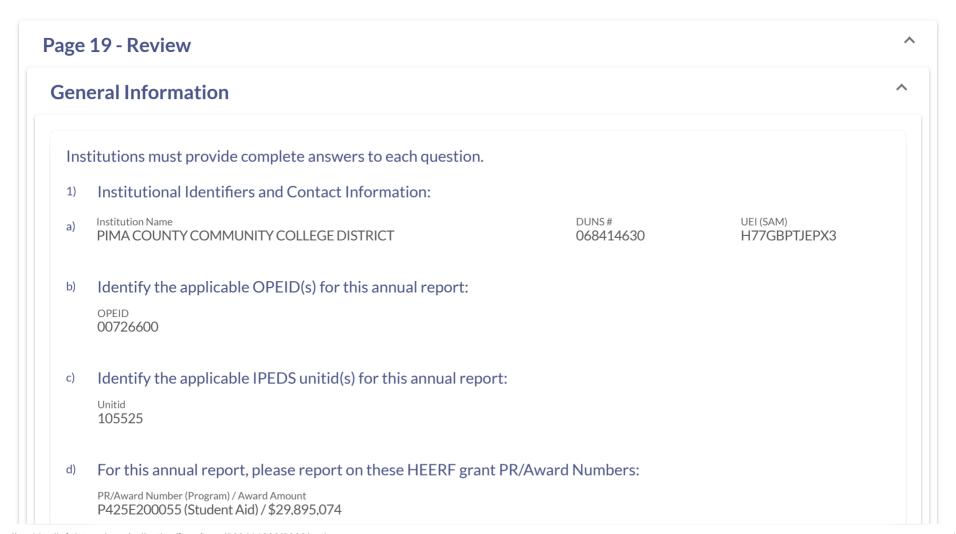


ESF / ESF Reporting / HEER - 068414630 - Year Three - Page 19 - Review

HEER In Progress

Recipient Reporting Data Collection - Year Three

Last Modified: idallaglio@pima.edu - 3/24/2023, 3:32:40 PM



PR/Award Number (Program) / Award Amount P425F201359 (Institutional Portion) / \$41,380,862

PR/Award Number (Program) / Award Amount P425L200182 (Minority Serving Institutions) / \$3,958,399

2) Did you expend all of your HEERF I, II, & III funds available prior to the end of the reporting period, making this your final annual report?



If your institution did not expend all available HEERF grant funds by the end of the reporting period, and will not have any HEERF expenditures to report after the current reporting period, please respond "YES" indicating that this will be your final annual report.

Websites

- Reporting on institution websites:
- a) HEERF quarterly reporting webpage URL:

Quarterly Reporting URL https://pima.edu/news/coronavirus/heerf

b) Student and Institutional Portion Reporting: Provide all active website URLs posted by your campus, or by the institution on behalf of your campus(es), as required by the public posting requirement from the May 13, 2021 notice in the Federal Register² for the student and institutional portion including any active URLs that provide archived information.³

Student and Institutional Portion URL https://pima.edu/news/coronavirus/cares.html

²See https://www.federalregister.gov/d/2021-10196

³Include active landing/portal page(s) for quarterly reporting webpage(s). In addition, report any active quarterly reporting webpage(s) not referenced or linked from landing or portal pages including those that were published prior to quarterly reporting guidance

(https://www2.ed.gov/about/offices/list/ope/heerfquarterlyreport2022.pdf)

How Aid Helped



a) HEERF enabled my institution to continue offering planned programs (i.e., programs of study listed in our course catalog) that were at risk of discontinuation due to pandemic-related factors

b) HEERF enabled my institution to keep student net prices similar to pre-pandemic levels

Net price refers to costs covered by students and their families and is calculated by adding tuition, fees, books, supplies, and living costs and subtracting grant and/or scholarship aid (e.g., Pell grants, school-based grants, merit scholarships)

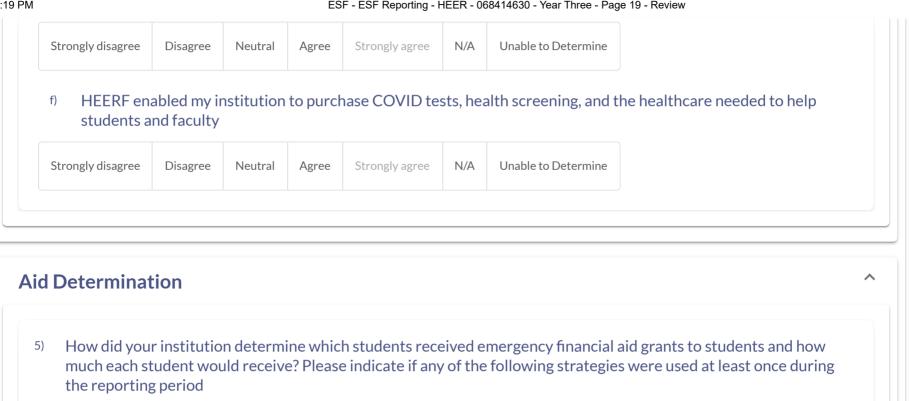
c) HEERF enabled my institution to keep students enrolled by providing them with electronic devices and Internet access

	Strongly disagree	Disagree	Neutral	Agree	Strongly agree	N/A	Unable to Determine
--	-------------------	----------	---------	-------	----------------	-----	---------------------

d) HEERF enabled my institution to keep students enrolled who were at risk of dropping out due to pandemicrelated factors by providing direct financial support to students

Strongly disagree Disagree	Neutral	Agree	Strongly agree	N/A	Unable to Determine
----------------------------	---------	-------	----------------	-----	---------------------

e) HEERF enabled my institution to keep faculty, staff, employees, and contractors at full salary levels who were at risk of unemployment due to pandemic-related factors



Did you use that application to determine the amount of a student's emergency financial aid grant?

Did you ask students to apply for funds?



Yes

No

What needs did you prioritize to determine the amount of the student's award?

Food

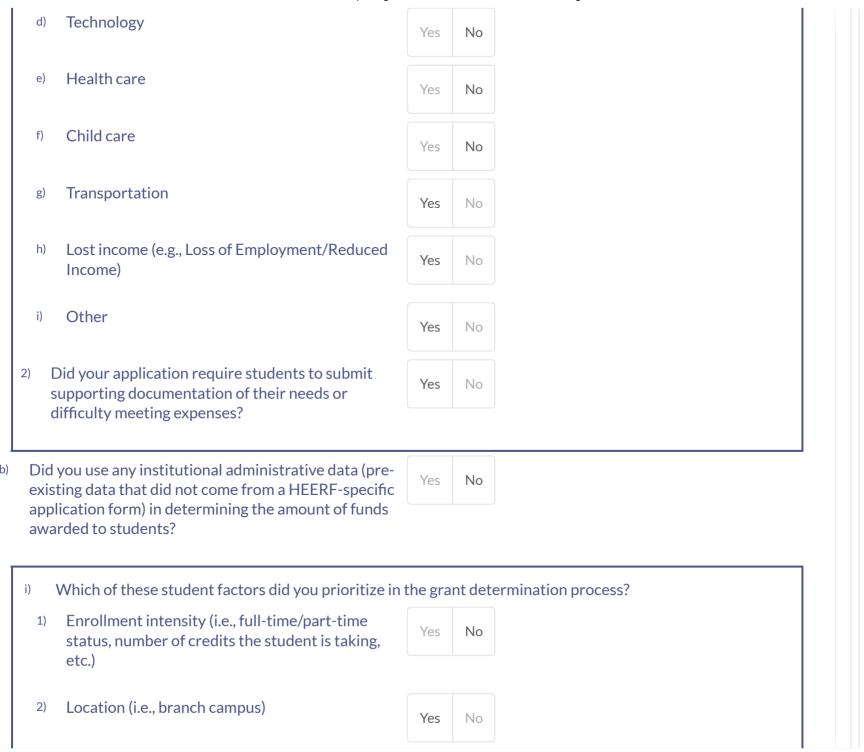


Housing

Yes No

Course materials (non-technology)

Yes No

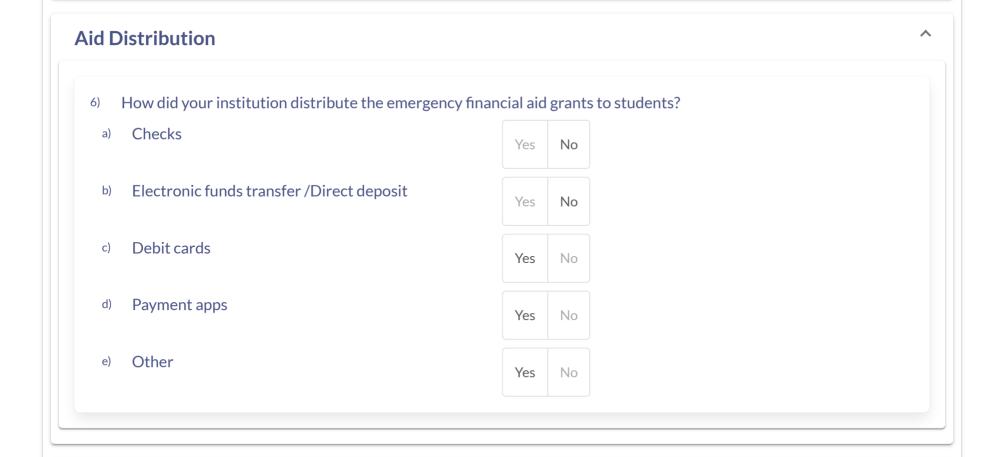


3) Pell Grant eligibility	Yes No
4) FAFSA data elements	Yes No
a) Which FAFSA data elements did you use?	
i) FAFSA Family Income	Yes No
ii) Estimated Family Contribution	Yes No
iii) Independent/Dependent status	Yes No
5) On-campus/distance education status	Yes No
6) On-campus/off-campus living arrangements	Yes No
7) Academic level	Yes No
8) Other	Yes No
Did your institution use a specific methodology to calculate award amounts that is captured in a	Yes No
Towchart, set of equations, a formula, or other documentation?	

Upload PDF/MS Word document instructions, directions, or guidance. Include screenshots of relevant websites

The grantee has uploaded 2 file(s) in response to this question.

File Name	Size	Last Modified
heerf_pima community college, tucson, arizona.pdf	647.9 KB	3/21/2023, 3:47:38 PM
heerf_cares act funding faqs _ pima community college, tucson, arizona.pdf	498.2 KB	3/21/2023, 5:06:53 PM



Emergency Grants - Guidance

7) Did your institution provide any instructions, directions, or guidance to students (e.g., FAQs) about the emergency financial aid grants upon disbursement?



Upload PDF/MS Word document instructions, directions, or guidance. Include screenshots of relevant websites

The grantee has uploaded 2 file(s) in response to this question.

File Name	Size	Last Modified
pima community college mail - fwd_ heerf 3 survey email notice to students.pdf	133.2 KB	3/21/2023, 3:50:14 PM
pima community college mail - fwd_ heerf distribution student email notification.pdf	137.5 KB	3/21/2023, 3:50:14 PM

Emergency Grants - Counts, Student, and Institution Funds

8) What percentage of students received emergency grants and how much did students receive in emergency grants by fund type and student type?

Note: Institutions must provide complete answers to each question.

a) Complete the following table:

When IPEDS definitions apply (categories labeled with "(IPEDS categories)" in the form), use the same category for each student that is used to report to IPEDS. For the second and third annual HEERF reports (reporting on calendar years 2021 and 2022 in early 2022 and early 2023 respectively), if a student is not reported to IPEDS, for example because they are not enrolled for credit in courses that could lead to an award, then report that student under "Students not categorized in IPEDS." In the fourth, and fifth annual HEERF reports "Students not categorized in IPEDS" will no longer be an option in the form and institutions

will need to track all of their students (regardless of if they would be included in IPEDS enrollment counts) and categorize them using the IPEDS classification Emergency Financial Aid Grants Awarded to Students: Report only disbursements related to Emergency Financial Aid Grants including using those grants to satisfy outstanding accounts. Any disbursements unrelated to Emergency Financial Aid Grants should not be included in the reported expenditures

							I	
	Undergraduate ₆ full-time ₈ Pell grant recipients ₉	Undergraduate ₆ full-time ₈ Non- Pell grant recipients ₁₀	Undergraduate ₆ part-time Pell grant recipients	Undergraduate ₆ part-time Non- Pell grant recipients	Graduate full-time recipients	Graduate part-time recipients	Other ₇	Tota
Number of Students How many students were enrolled? (unduplicated count for the reporting period)	Number 3,660	Number 4,808	Number 4,138	Number 18,663	Number O	Number O	Number 4,213	Total 35,48
Number of HEERF Student Recipients - Emergency Grants to Students (unduplicated) How many students received HEERF emergency financial aid grants? (unduplicated)	968	Number 359	Number 957	Number 811	Number 0	Number 0	Number 435	Total 3,530

	Undergraduate ₆ full-time ₈ Pell grant recipients ₉	Undergraduate ₆ full-time ₈ Non- Pell grant recipients ₁₀	Undergraduate ₆ part-time Pell grant recipients	Undergraduate ₆ part-time Non- Pell grant recipients	Graduate full-time recipients	Graduate part-time recipients	Other ₇	Total
across all HEERF sections)								
HEERF (a)(1) Student Aid Portion Amount Disbursed What was the amount disbursed directly to students as Emergency Financial Aid Grants?	Amount	Amount	Amount	Amount	Amount	Amount	Amount	Total
	\$ 594,800.00	\$ 222,200.00	\$497,200.00	\$ 420,800.00	\$ 0.00	\$ 0.00	\$ 196,200	\$1,931
HEERF (a)(1) Student Aid Portion Amount Disbursed What was the amount of Emergency Financial Aid Grants applied to satisfy student's outstanding	Amount	Amount	Amount	Amount	Amount	Amount	Amount	Total
	\$ 0.00	\$0.00	\$0.00	\$0.00	\$ 0.00	\$0.00	\$0.00	\$0.00

	Undergraduate ₆ full-time ₈ Pell grant recipients ₉	Undergraduate ₆ full-time ₈ Non- Pell grant recipients ₁₀	Undergraduate ₆ part-time Pell grant recipients	Undergraduate ₆ part-time Non- Pell grant recipients	Graduate full-time recipients	Graduate part-time recipients	Other ₇	Total
account balance upon receiving affirmative written consent from students to do so? If funds were not used for this purpose, report \$0. Include only amounts that benefited students who directly received Emergency Financial Aid Grants.								
HEERF (a)(1) Institutional Portion Amount Disbursed What was the amount disbursed directly to	Amount \$0.00	Amount \$0.00	Amount \$0.00	Amount \$0.00	Amount \$ 0.00	Amount \$ 0.00	Amount \$0.00	Total \$0.00

	Undergraduate ₆ full-time ₈ Pell grant recipients ₉	Undergraduate ₆ full-time ₈ Non- Pell grant recipients ₁₀	Undergraduate ₆ part-time Pell grant recipients	Undergraduate ₆ part-time Non- Pell grant recipients	Graduate full-time recipients	Graduate part-time recipients	Other ₇	Total
students as Emergency Financial Aid Grants?								
HEERF (a)(1) Institutional Portion Amount Disbursed What was the amount of Emergency Financial Aid Grants applied to satisfy student's outstanding account balances upon receiving affirmative written consent from students to do so? If funds were not used for this purpose,		Amount \$ 0.00	Amount \$ 0.00	Amount \$ 0.00	Amount \$ 0.00	Amount \$ 0.00	Amount \$ 0.00	Total \$0.00

	Undergraduate ₆ full-time ₈ Pell grant recipients ₉	Undergraduate ₆ full-time ₈ Non- Pell grant recipients ₁₀	Undergraduate ₆ part-time Pell grant recipients	Undergraduate ₆ part-time Non- Pell grant recipients	Graduate full-time recipients	Graduate part-time recipients	Other ₇	Total
report \$0.								
Include only								
amounts that								
benefited								
students who								
directly								
received								
Emergency								
Financial Aid								
Grants.								
If funds were used								
to discharge								
account balances								
as lost revenue								
using institutional								
funds without								
affirmative written								
consent, do not								
report here, report								
in 9b as unpaid								
student accounts								
receivable or other								
student account								
debts.								

⁶For students in both undergraduate and graduate categories, classify as a graduate student.

⁷Students that are not considered undergraduate or graduate students, for example, non-credit students.

⁸For students who had multiple enrollment intensities, classify as full-time.

⁹Designate the student as a Pell grant recipient if the student was a Pell grant recipient at any time within the applicable reporting period.

¹⁰Includes non-FAFSA filers.

Emergency Grants - (a)(2), (a)(3), and (a)(4) Funds

8) What percentage of students received emergency grants and how much did students receive in emergency grants by fund type and student type?

Note: Institutions must provide complete answers to each question.

a) Complete the following table:

When IPEDS definitions apply (categories labeled with "(IPEDS categories)" in the form), use the same category for each student that is used to report to IPEDS. For the second and third annual HEERF reports (reporting on calendar years 2021 and 2022 in early 2022 and early 2023 respectively), if a student is not reported to IPEDS, for example because they are not enrolled for credit in courses that could lead to an award, then report that student under "Students not categorized in IPEDS." In the fourth, and fifth annual HEERF reports "Students not categorized in IPEDS" will no longer be an option in the form and institutions will need to track all of their students (regardless of if they would be included in IPEDS enrollment counts) and categorize them using the IPEDS classification methodology

Emergency Financial Aid Grants Awarded to Students: Report only disbursements related to Emergency Financial Aid Grants including using those grants to satisfy outstanding accounts. Any disbursements unrelated to Emergency Financial Aid Grants should not be included in the reported expenditures

	Undergraduate ₆ full-time ₈ Pell grant recipients ₉	Undergraduate ₆ full-time ₈ Non- Pell grant recipients ₁₀	Undergraduate ₆ part-time Pell grant recipients	Undergraduate ₆ part-time Non- Pell grant recipients	Graduate full-time recipients	Graduate part-time recipients	Other ₇	Total
HEERF (a)(2) Amount Disbursed (HBCUs, TCCUs, MSIs, and SIP) What was the amount disbursed	Amount	Amount	Amount	Amount	Amount	Amount	Amount	Total
	\$ 0.00	\$0.00	\$0.00	\$0.00	\$0.00	\$0.00	\$0.00	\$0.00

	Undergraduate ₆ full-time ₈ Pell grant recipients ₉	Undergraduate ₆ full-time ₈ Non- Pell grant recipients ₁₀	Undergraduate ₆ part-time Pell grant recipients	Undergraduate ₆ part-time Non- Pell grant recipients	Graduate full-time recipients	Graduate part-time recipients	Other ₇	Total
directly to students as Emergency Financial Aid Grants? If funds were not used for this purpose, report \$0.								
HEERF (a)(2) Amount Disbursed (HBCUs, TCCUs, MSIs, and SIP) What was the amount of Emergency Financial Aid Grants applied to satisfy student's outstanding account balances	Amount \$ 0.00	Amount \$ 0.00	Amount \$ 0.00	Amount \$ 0.00	Amount \$ 0.00	Amount \$ 0.00	Amount \$ 0.00	Total \$0.00

	Undergraduate ₆ full-time ₈ Pell grant recipients ₉	Undergraduate ₆ full-time ₈ Non- Pell grant recipients ₁₀	Undergraduate ₆ part-time Pell grant recipients	Undergraduate ₆ part-time Non- Pell grant recipients	Graduate full-time recipients	Graduate part-time recipients	Other ₇	Total
upon								
receiving								
affirmative								
written								
consent								
from								
students to								
do so? If								
funds were								
not used								
for this								
purpose,								
report \$0.								
Include								
only								
amounts								
that								
benefited								
students								
who								
directly								
received								
Emergency								
Financial								
Aid Grants.								
If funds were								
used to								
discharge								
account								

	Undergraduate ₆ full-time ₈ Pell grant recipients ₉	Undergraduate ₆ full-time ₈ Non- Pell grant recipients ₁₀	Undergraduate ₆ part-time Pell grant recipients	Undergraduate ₆ part-time Non- Pell grant recipients	Graduate full-time recipients	Graduate part-time recipients	Other ₇	Total
balances as lost								
revenue using								
institutional								
funds without								
affirmative								
written consent,								
do not report								
here, report in 9b								
as unpaid								
student accounts								
receivable or								
other student								
account debts.								

⁶For students in both undergraduate and graduate categories, classify as a graduate student.

Emergency Grants - Min/Max, Calculated Totals, and Averages

^

What percentage of students received emergency grants and how much did students receive in emergency grants by fund type and student type?

⁷Students that are not considered undergraduate or graduate students, for example, non-credit students.

⁸For students who had multiple enrollment intensities, classify as full-time.

⁹Designate the student as a Pell grant recipient if the student was a Pell grant recipient at any time within the applicable reporting period.

¹⁰Includes non-FAFSA filers.

 $^{^{13}}$ Do NOT include funds from the Institutional Resilience and Expanded Postsecondary Opportunity (IREPO) funds as part of this annual performance report.

Note: Institutions must provide complete answers to each question.

a) Complete the following table:

When IPEDS definitions apply (categories labeled with "(IPEDS categories)" in the form), use the same category for each student that is used to report to IPEDS. For the second and third annual HEERF reports (reporting on calendar years 2021 and 2022 in early 2022 and early 2023 respectively), if a student is not reported to IPEDS, for example because they are not enrolled for credit in courses that could lead to an award, then report that student under "Students not categorized in IPEDS." In the third, fourth, and fifth annual HEERF reports "Students not categorized in IPEDS" will no longer be an option in the form and institutions will need to track all of their students (regardless of if they would be included in IPEDS enrollment counts) and categorize them using the IPEDS classification methodology

Emergency Financial Aid Grants Awarded to Students: Report only disbursements related to Emergency Financial Aid Grants including using those grants to satisfy outstanding accounts. Any disbursements unrelated to Emergency Financial Aid Grants should not be included in the reported expenditures

	Undergraduate ₆ full-time ₈ Pell grant recipients ₉	Undergraduate ₆ full-time ₈ Non- Pell grant recipients ₁₀	Undergraduate ₆ part-time Pell grant recipients	Undergraduate ₆ part-time Non- Pell grant recipients	Graduate full-time recipients	Graduate part-time recipients	Other ₇	Total
Minimum and maximum award Minimum (non-zero amount) combined (combined across HEERF funds) amount awarded to any one student who received	Amount \$ 200.00	Amount \$ 200.00	Amount \$ 400.00	Amount \$ 200.00	Amount \$ 0.00	Amount \$ 0.00	Amount \$ 400.00	Overall \$200.0

	Undergraduate ₆ full-time ₈ Pell grant recipients ₉	Undergraduate ₆ full-time ₈ Non- Pell grant recipients ₁₀	Undergraduate ₆ part-time Pell grant recipients	Undergraduate ₆ part-time Non- Pell grant recipients	Graduate full-time recipients	Graduate part-time recipients	Other ₇	Total
any HEERF funds.								
Minimum and maximum award Maximum combined (combined across HEERF funds) amount awarded to any one student who received any HEERF funds.	Amount \$ 2,800.00	Amount \$ 2,400.00	Amount \$ 2,000.00	Amount \$ 2,200.00	Amount \$0.00	Amount \$0.00	Amount \$ 2,000.00	Overall \$2,800
HEERF Amount of Grants Disbursed What was the amount of grants disbursed	Amount \$594,800.00	Amount \$222,200.00	Amount \$497,200.00	Amount \$420,800.00	Amount \$0.00	Amount \$0.00	Amount \$196,200.	Total \$1,931

	Undergraduate ₆ full-time ₈ Pell grant recipients ₉	Undergraduate ₆ full-time ₈ Non- Pell grant recipients ₁₀	Undergraduate ₆ part-time Pell grant recipients	Undergraduate ₆ part-time Non- Pell grant recipients	Graduate full-time recipients	Graduate part-time recipients	Other ₇	Total
to students through all HEERF funds?								
Average HEERF Amount Awarded Among students who received HEERF emergency financial aid grants, what was the average award amount per student?	Amount \$614.46	Amount \$618.94	Amount \$519.54	Amount \$518.87	A	A	Amount \$451.03	Total \$547.0

 $^{^6}$ For students in both undergraduate and graduate categories, classify as a graduate student.

 $^{^{7}}$ Students that are not considered undergraduate or graduate students, for example, non-credit students.

 $^{^8 \}mbox{For students}$ who had multiple enrollment intensities, classify as full-time.

⁹Designate the student as a Pell grant recipient if the student was a Pell grant recipient at any time within the applicable reporting period.

¹⁰Includes non-FAFSA filers

21.660

Emergency Grants - Title IV

fund type and student type?

What percentage of students received emergency grants and how much did students receive in emergency grants by

Note: Institutions must provide complete answers to each question.

b) Among the students enrolled in your institution, how many were NOT Title IV eligible throughout their enrollment during the reporting period?

Enrolled Students Not Eligible

Based on the Department's Final Regulations issued on May 14, 2021 (86 FR 26608, available at https://www.federalregister.gov/d/2021-10190), students are not required to be eligible for Title IV student financial aid in order to receive HEERF emergency financial aid grants. Title IV eligibility for this question is based on the number of students for whom the institution has received an Institutional Student Information Record (ISIR) plus the number of students who completed any alternative form developed by the institution. In reporting these data, students should be classified as Title IV eligible if they were determined to be Title IV eligible at any point during the reporting period.

- i) The percentage of students enrolled in your institution who were NOT Title IV eligible throughout their enrollment during the reporting period is

 Percentage of Enrolled Students Not Eligible
 61.05%
- c) Among students who received emergency financial aid grants, how many were NOT Title IV eligible throughout their enrollment during the reporting period?

 Students Not Eligible Who Received Grants

 1.456
 - i) The percentage of students who received emergency financial aid grants who were not Title IV eligible throughout their enrollment during the reporting period is

 Percentage of Students Not Eligible Who Received Grants
 41.25%

Emergency Grants - Race/Ethnicity



8) What percentage of students received emergency grants and how much did students receive in emergency grants by fund type and student type?

Note: Institutions must provide complete answers to each question.

d) What number of students were enrolled, what number received emergency grants, and how much grant aid did the students receive by IPEDS race/ethnicity categories?

Race/Ethnicity (IPEDS categories)	Enrolled student count (unduplicated)	Number of students who received at least one Emergency Financial Aid Grant (unduplicated)	What was the total amount of Emergency Financial Aid Grants disbursed to students through all HEERF funds?	Average HEERF Amount Awarded
American Indian or Alaska	Count	Number	Amount	Amount
Native	622	89	\$45,800.00	\$514.61
Asian	Count	Number	Amount	Amount
	1,034	114	\$ 61,800.00	\$542.11
Black or African American	Count	Number	Amount	Amount
	2,017	266	\$ 139,000.00	\$522.56
Hispanic/Latino	Count	Number	Amount	Amount
	16,910	1,714	\$ 958,600.00	\$559.28

Native Hawaiian or Other	Count	Number	Amount	Amount
Pacific Islander	104	3	\$ 1,400.00	\$466.67
White	Count	Number	Amount	Amount
	12,052	1,000	\$ 545,000.00	\$545.00
Two or more races	Count	Number	Amount	Amount
	1,025	100	\$ 58,200.00	\$582.00
Race/ethnicity unknown	Count	Number	Amount	Amount
	1,466	239	\$ 118,400.00	\$495.40
Nonresident alien	Count	Number	Amount	Amount
	252	5	\$ 3,000.00	\$600.00
Students not categorized in IPEDS	Count O	Number O	Amount \$0.00	Amount

Emergency Grants - Gender and Age

8) What percentage of students received emergency grants and how much did students receive in emergency grants by fund type and student type?

Note: Institutions must provide complete answers to each question.

e) What number of students were enrolled, what number received emergency grants, and how much grant aid did the students receive by IPEDS gender categories?

Gender/Age (IPEDS categories)	Enrolled student count (unduplicated)	Number of students who received at least one Emergency Financial Aid Grant (unduplicated)	What was the total amount of grants disbursed to students through all HEERF funds?	Average HEERF Amount Awarded
Men	Count	Number	Amount	Amount
	15,227	1,226	\$ 689,400.00	\$562.32
Women	Count	Number	Amount	Amount
	20,255	2,304	\$ 1,241,800.00	\$538.98
Students not categorized in IPEDS	Count O	Number 0	Amount \$ 0.00	A

f) What number of students were enrolled, what number received emergency grants and how much grant aid did the students receive by IPEDS age categories?

Institutions should follow IPEDS Fall enrollment guidelines (https://nces.ed.gov/ipeds/use-the-data/survey-components/8/fall-enrollment) for when to capture a student's age. For example, institutions operating on a traditional academic year calendar (semester, trimester, quarter, or 4-1-4) report Fall enrollment as of the institution's official fall reporting date or October 15. Institutions operating on a calendar that differs by program or that enrolls students on a continuous basis (referred to as program reporters) report Fall enrollment as students enrolled any time during the period August 1 and October 31.

Ages 25 and older	Count	Number	Amount	Amount
	12,676	1,522	\$858,200.00	\$563.86
Ages 24 and younger	Count	Number	Amount	Amount
	22,806	2,008	\$ 1,073,000.00	\$534.36

Age not available in administrative records (e.g., IPEDS, FAFSA, etc.)

Count 0

Number 0

Amount \$0.00

Amount

Institutional Expenditures



a) Provide the total amount of HEERF funds expended during the reporting period on each of the following categories:

Providing additional Emergency Financial Aid Grants to students.

Amount in (a)(1) institutional dollars \$0.00

Amount in (a)(2) dollars, if applicable \$0.00

Amount in (a)(3) dollars, if applicable

\$0.00

Explanatory Notes

HEERF Institutional Expenditures were used for IT, Plant, Maintenance, and payroll tutors. PCCCD purchased laptops, tablet devices and hotspots for distribution to students along with miscellaneous software and additional technology to support student learning in a virtual or hybrid modality.

Using Emergency Financial Aid Grants to cover student outstanding account balances for costs such as debt forgiveness, room, board, tuition, or fees.

Amount in (a)(1) institutional dollars \$0.00

Amount in (a)(2) dollars, if applicable

Amount in (a)(3) dollars, if applicable

\$0.00

Explanatory Notes

We have a credit of \$2,589 in this area due to year-end adjustments that were made during 2022.

Indirect cost recovery/facilities and administrative costs charged on the grants.

\$0.00

Amount in (a)(1) institutional dollars \$ 952.001.10

Amount in (a)(2) dollars, if applicable \$489.012.30

Amount in (a)(3) dollars, if applicable \$0.00

Explanatory Notes

Indirect costs charged against applicable budget lines as a method of cost recovery to account for the direct overhead associated with the administration of HEERF grant awards. We have an approved, negotiated indirect cost agreement and it is based on MTDC.

Covering the cost of providing additional technology hardware to students, such as laptops or tablets, or covering the added cost of technology fees.

Amount in (a)(1) institutional dollars

Amount in (a)(2) dollars, if applicable

Amount in (a)(3) dollars, if applicable

\$0.00 \$59,

\$ 59,874.00

Explanatory Notes

PCCCD purchased laptops, tablet devices and hot spots for distribution to students along with miscellaneous software and additional technology to support student learning in a virtual or hybrid modality.

Providing or subsidizing the costs of high-speed internet to students or faculty to transition to an online environment.

Amount in (a)(1) institutional dollars

Amount in (a)(2) dollars, if applicable

Amount in (a)(3) dollars, if applicable

\$39,770.00

\$ 0.00

\$ 0.00

\$0.00

Explanatory Notes

PCCCD continued to provided assistance with supporting the transition to distance education, faculty and staff trainings and payroll to continue to carry out student support activities authorized by the HEA that address needs related to corona virus.

Subsidizing off-campus housing costs due to dormitory closures or decisions to limit housing to one student per room; subsidizing housing costs to reduce housing density; paying for hotels or other off-campus housing for students who need to be isolated; paying travel expenses for students who need to leave campus early due to coronavirus infections or campus interruptions.

Amount in (a)(1) institutional dollars \$0.00

Amount in (a)(2) dollars, if applicable \$ 0.00

Amount in (a)(3) dollars, if applicable \$ 0.00

Explanatory Notes Not applicable.	
Subsidizing food convice to reduce density in eating facilities, to provide pro-packaged meals, or to as	//-

Subsidizing food service to reduce density in eating facilities, to provide pre-packaged meals, or to add hours to food service operations to accommodate social distancing.

Amount in (a)(1) institutional dollars \$ 0.00

Amount in (a)(2) dollars, if applicable \$ 0.00

Amount in (a)(3) dollars, if applicable \$0.00

Explanatory Notes

Not applicable.

Costs related to operating additional class sections to enable social distancing, such as those for hiring more instructors and increasing campus hours of operations.

Amount in (a)(1) institutional dollars

Amount in (a)(2) dollars, if applicable

Amount in (a)(3) dollars, if applicable

\$ 0.00

\$ 0.00

\$ 0.00

Explanatory Notes
Not Applicable

Construction, Renovation, and Real Property Projects.

The Consolidated Appropriations Act, 2022 (P.L. 117-103), signed into law by President Biden on March 15, 2022, expanded the allowable uses of funds for IHEs that received funds under the HEERF (a)(2) programs (ALN 84.425J; T84.425K; 84.425L; 84.425M). Specifically, IHEs that received HEERF (a) (2) grant funds now may expend them on the acquisition of real property, renovations, or construction related to preventing, preparing for, and responding to the coronavirus. Before commencing any renovations, construction, or real property projects supported by HEERF (a)(2) grant funds, grantees must receive approval for the project from the Department.

Include in explanatory notes, title(s) of construction, renovation, and real property projects.

Amount in (a)(2) dollars, if applicable \$0.00

Purchasing, leasing, or renting additional instructional equipment and supplies (such as laboratory equipment or computers) to reduce the number of students sharing equipment or supplies during a single class period and to provide time for disinfection between uses.

Amount in (a)(1) institutional dollars \$ 952 780 81

Amount in (a)(2) dollars, if applicable

Amount in (a)(3) dollars, if applicable \$0.00

\$ 1,0

\$ 1,080,953.48

Explanatory Notes

PCCCD continued to purchase audio visual equipment and enhanced network management to extend open networks to students. PCCCD continues to follow health and safety protocols. Social distancing is based on what is possible in the situation, good ventilation, regular disinfecting, etc.

Purchasing faculty and staff training in online instruction; or paying additional funds to staff who are providing training in addition to their regular job responsibilities.

Amount in (a)(1) institutional dollars

Amount in (a)(2) dollars, if applicable

Amount in (a)(3) dollars, if applicable

\$ 360.548.00

\$0.00

\$0.00

Explanatory Notes

PCCCD continued purchasing live, professionally trained proctors to monitor online exams and online tutoring continued during 2022.

Purchasing, leasing, or renting additional equipment or software to enable distance learning, or upgrading campus wi-fi access or extending open networks to parking lots or public spaces, etc.

Amount in (a)(1) institutional dollars \$948.043.00

Amount in (a)(2) dollars, if applicable

Amount in (a)(3) dollars, if applicable

\$0.00

Explanatory Notes

PCCCD purchased audio visual equipment, and enhanced network management to extend open networks to students. Also purchased air quality/decontamination air filter systems to respond to the coronavirus and to assist in the prevention of the spread of the virus.

Implementing evidence-based practices to monitor and suppress coronavirus in accordance with public health guidelines.

Include campus safety and operations activities here. To the extent that campus safety and operations were not evidence-based, describe those activities in the explanatory notes field.

Amount in (a)(1) institutional dollars \$0.00

Amount in (a)(2) dollars, if applicable \$ 23.487.49

Amount in (a)(3) dollars, if applicable

\$ 0.00

Explanatory Notes

During 2022, PCCCD continued to purchase Synexis units/machines for placements in classrooms, workspaces, and public spaces. Also purchased air quality/decontamination air filter systems to respond to the coronavirus and to assist with preventing the spread of the virus.

Conducting direct outreach to financial aid applicants about the opportunity to receive a financial aid adjustment due to the recent unemployment of a family member or independent student, or other circumstances, described in section 479A of the Higher Education Act of 1965.

Amount in (a)(1) institutional dollars

Amount in (a)(2) dollars, if applicable

Amount in (a)(3) dollars, if applicable

\$ 0.00

\$0.00

\$ 0.00

Explanatory Notes

PCCCD continues to have an active website provides news on COVID-19 response, vaccines, resources, provides a link to talk to an advisor, provides HEERF/Cares Act Funding FAQs, provides eligibility requirements, and shares stories, etc.

Replacing lost revenue from all sources.

Please see the Department's HEERF Lost Revenue FAQs (March 19, 2021) for more information regarding what may be appropriately included in an estimate of lost revenue.

Amount in (a)(1) institutional dollars \$9.529.397.21

Amount in (a)(2) dollars, if applicable \$0.00

Amount in (a)(3) dollars, if applicable

\$ 0.00

Explanatory Notes

As stated in the DOE guidance, Institutions may discharge unpaid student debt that were enrolled at the institution at any point after March 13, 2020. This is the amount discharged during 2022 for tuition and fees and to recover auxiliary funds.

Other Uses of (a)(1) Institutional Portion funds.

Amount in (a)(1) institutional dollars \$56,047.00

Explanatory Notes Other Other uses of (a)(2) or (a)(3) funds, if applicable. Amount in (a)(2) dollars, if applicable Amount in (a)(3) dollars, if applicable \$0.00 \$0.00 Explanatory Notes Not applicable. Annual Institutional Expenditures for each Program Amount in (a)(1) institutional dollars Amount in (a)(2) dollars, if applicable Amount in (a)(3) dollars, if applicable \$12.838.587.12 \$1,653,327,27 \$0.00 **Total of Institutional Annual Expenditures** Amount in all institutional dollars \$14,491,914.39



accounts receivable

Lost Revenue

 \wedge

Estimated Amount \$0.00

or other student account debts (including tuition, fees, and institutional charges)

\$0.00

Estimated Amount \$0.00

tuition, fees, and institutional charges Estimated Amount \$8.337.826.88 Estimated Amount \$ 0.00

Summer terms and camps

Estimated Amount \$ 0.00

Auxiliary services sources

Estimated Amount \$ 1,191,570.33

Cancelled ancillary events

Estimated Amount \$ 0.00

Disruption of food service

Estimated Amount \$ 0.00

Dormitory services

Estimated Amount \$ 0.00

Childcare services

Estimated Amount \$ 0.00

Use of facilities or venues, including external events such as weddings, receptions, or conferences (other than facilities associated with sectarian instruction or religious worship)

Estimated Amount \$ 0.00

Bookstore revenue

Estimated Amount \$ 0.00

Parking revenue

Estimated Amount \$ 0.00

Lease revenue

Estimated Amount \$ 0.00

Royalties

Estimated Amount \$ 0.00

Other operating revenue

Estimated Amount \$ 0.00

Total (a)(1) lost revenue funds

Total (a)(2) lost revenue funds

Total (a)(3) lost revenue funds

TOTAL LOST REVENUE HEERF

\$ 9,529,397.21 \$ 0.00 \$ 0.00 \$ 9,529,397.21

Estimated amounts need to sum to amounts reported in 9a

c) Briefly describe the "other operating revenue" reported above:

Brief description
Auxiliary Services includes facilities rentals, bookstore, food service, athletics, sales and services, misc.

Enrollment - Academic

10) Provide the unduplicated count of students who were enrolled at least once as a degree/certificate seeking student within the reporting period and their enrollment status at the end reporting period. The three statuses (completed, withdrawn, and still enrolled) need to add up to the total number of students enrolled.

Enrollment status for all degree/certificate-seeking students for the current reporting period

a) Complete the following table for the applicable reporting period

^

	Number of degree/certificate seeking students	Number of degree/certificate seeking students who completed a program at your institution during the reporting period	Number of degree/certificate seeking students who did not complete during the reporting period but were still enrolled at your institution (i.e., last enrollment record at the end of the reporting period is not a withdraw record)	Number of degree/certificate seeking students who did not complete and withdrew from your institution (i.e., no completion record during the reporting period and the last enrollment record at the end of the reporting period is a withdraw record)
Academic level UNDERGRADUATE STUDENTS For students in both undergraduate and graduate categories, classify as a graduate student	Number	Number	Number	Number
	24,034	2,765	17,214	4,055
Academic level GRADUATE STUDENTS For students in both undergraduate and graduate categories, classify as a graduate student	Number	Number	Number	Number
	O	0	O	O
Pell grant status (undergraduates only) PELL GRANT RECIPIENTS	Number	Number	Number	Number
	7,793	887	5,730	1,176

Designate the student as a Pell grant recipient if the student was a Pell grant recipient at any time within the applicable reporting period				
Pell grant status (undergraduates only) NON-PELL GRANT RECIPIENTS Designate the student as a Pell grant recipient if the student was a Pell grant recipient at any time within the applicable reporting period	Number	Number	Number	Number
	16,241	1,878	11,484	2,879
Enrollment intensity PART-TIME For students who had multiple enrollment intensities, classify as full-time	Number	Number	Number	Number
	15,816	1,696	10,817	3,303
Enrollment intensity FULL-TIME For students who had multiple enrollment intensities, classify as full-time	Number	Number	Number	Number
	8,218	1,069	6,397	752

Enrollment - Race

10) Provide the unduplicated count of students who were enrolled at least once as a degree/certificate seeking student within the reporting period and their enrollment status at the end reporting period. The three statuses (completed, withdrawn, and still enrolled) need to add up to the total number of students enrolled.

Enrollment status for all degree/certificate-seeking students for the current reporting period

a) Complete the following table for the applicable reporting period

	Number of degree/certificate seeking students	Number of degree/certificate seeking students who completed a program at your institution during the reporting period	Number of degree/certificate seeking students who did not complete during the reporting period but were still enrolled at your institution (i.e., last enrollment record at the end of the reporting period is not a withdraw record)	Number of degree/certificate seeking students who did not complete and withdrew from your institution (i.e., no completion record during the reporting period and the last enrollment record at the end of the reporting period is a withdraw record)
Race/ethnicity (IPEDS categories) AMERICAN INDIAN OR ALASKA NATIVE	Number	Number	Number	Number
	432	51	294	87
Race/ethnicity (IPEDS categories) ASIAN	Number	Number	Number	Number
	656	75	478	103
Race/ethnicity (IPEDS categories) BLACK OR AFRICAN AMERICAN	Number	Number	Number	Number
	1,290	95	902	293

Race/ethnicity (IPEDS categories) HISPANIC/LATINO	Number	Number	Number	Number
	11,317	1,177	8,231	1,909
Race/ethnicity (IPEDS categories) NATIVE HAWAIIAN OR OTHER PACIFIC ISLANDER	Number	Number	Number	Number
	81	4	53	24
Race/ethnicity (IPEDS categories) WHITE	Number	Number	Number	Number
	8,520	1,038	6,058	1,424
Race/ethnicity (IPEDS categories) TWO OR MORE RACES	Number	Number	Number	Number
	732	46	573	113
Race/ethnicity (IPEDS categories) RACE/ETHNICITY UNKNOWN	Number	Number	Number	Number
	821	247	491	83
Race/ethnicity (IPEDS categories) NONRESIDENT ALIEN	Number	Number	Number	Number
	185	32	134	19

Enrollment - Gender/Age

Provide the unduplicated count of students who were enrolled at least once as a degree/certificate seeking student within the reporting period and their enrollment status at the end reporting period. The three statuses (completed,

 \wedge

Enrollment status for all degree/certificate-seeking students for the current reporting period

a) Complete the following table for the applicable reporting period

	Number of degree/certificate seeking students	Number of degree/certificate seeking students who completed a program at your institution during the reporting period	Number of degree/certificate seeking students who did not complete during the reporting period but were still enrolled at your institution (i.e., last enrollment record at the end of the reporting period is not a withdraw record)	Number of degree/certificate seeking students who did not complete and withdrew from your institution (i.e., no completion record during the reporting period and the last enrollment record at the end of the reporting period is a withdraw record)
Gender (IPEDS categories) WOMEN	Number	Number	Number	Number
	13,501	1,469	9,507	2,525
Gender (IPEDS categories) MEN	Number	Number	Number	Number
	10,533	1,296	7,707	1,530
Age (IPEDS categories) AGES 25 AND OLDER	Number	Number	Number	Number
	10,189	1,597	6,554	2,038

Age (IPEDS categories) AGES 24 AND YOUNGER	Number	Number	Number	Number
	13,845	1,168	10,660	2,017
Age (IPEDS categories) AGE NOT AVAILABLE IN ADMINISTRATIVE RECORDS (E.G., IPEDS, FAFSA, ETC.)	Number	Number	Number	Number
	O	O	O	O

FTE Positions

Provide the number of full-time equivalent (FTE) positions as of the listed reporting dates by IPEDS categories. (The number of FTE positions includes all staff regardless of whether the position is funded by Federal, State, local, or other funds—including instructional and non-instructional staff and contractors—and equals the sum of the number of full-time positions plus the full-time equivalent of the number of part-time positions).

Instructional Staff

An occupational category that is comprised of staff who are either: 1) Primarily Instruction or 2) Instruction combined with research and/or public service. The intent of the Instructional Staff category is to include all individuals whose primary occupation includes instruction at the institution.

Full-time equivalent (FTE) positions as of November 1, 2022

407

Non-Instructional Staff

Full-time equivalent (FTE) positions as of November 1, 2022

1,155

Accreditor Approval

- 12) Did your institution receive approval from your primary accreditor to offer distance education after the start of the national emergency?
- a) Did your institution receive temporary approval from your primary accreditor to offer distance education?

Yes No

b) Did your institution receive permanent approval from your primary accreditor to offer distance education?

Yes No

c) Provide the name of your institution's primary accreditor that provided temporary and/or permanent approval

Not applicable.

d) Are you accredited by an agency that does not have distance education within its scope of recognition and therefore relied on COVID-19 flexibilities to offer distance education?

Yes No

Website Policies | API Documentation | Glossary | About the Data | Grantee Help | Data Download

ED.gov